

William J. Egnatoff teaches at North Battleford Comprehensive High School in North Battleford, Saskatchewan.

When a teacher identifies a task which cannot be handled automatically in the daily routine, it is appropriate to approach the problem from a higher conceptual level. Such was the case with the author's attempts over the past ten years to improve the problem-solving skills of several groups of students. The thrust of this study was twofold: to develop skills in instructional design and to use these skills to develop an effective approach to teaching problem solving. The first entailed adapting tools of instructional design to the character of the author. The second entailed assembling a framework for understanding the anatomy and physiology of problem solving, practising the diagnosis of problem solving difficulties, and developing effective prognoses.

Consider the following example from daily life. A husband was required to unpack and assemble a new vacuum cleaner according to the manufacturer's directions. The simple, structure-blind solution, following the instructions, was rejected by the husband, who dislikes following written instructions (emotional block). He felt that if the machine were well designed, he should be able to assemble it. Two sections of the handle had to be bolted in place. The first was to be attached to two pre-drilled brackets mounted on the machine. There was some difficulty in determining which bracket should take the bolt and which, the threaded collet into which the bolt was to be fastened. There was also some puzzlement concerning the orientation of the handle section. Eventually it was fastened securely. The next task was to bolt the second section in place. Its orientation was dictated by the bend at the top which had to face back to serve as a handle (correct solution dictated by proper function). At this point the wife, who had begun to supervise, pointed out that the cord cleats of the two handle sections were not aligned. Both sections were removed and the lower one rotated. Finally the two sections were mounted correctly and the dust bag was hooked in place. The husband noticed to his dismay that a piece, whose function was to cover the mounting brackets for appearance sake, was lying on the floor (failure to use all the given). Finally the handle was disconnected at the base, the additional piece inserted, and the handle reattached. Why did the husband not seek through simulation (laying out all the parts in order and imagining the assembly procedure) to plan his solution? Why did he focus on one subproblem (bolting the first section in place) without considering its relations to the whole?

A key hypothesis in this study is that conceptual tools, applicable to a wide range of problems, can be developed through instruction. It is also assumed that the automatic employment of these tools will be enhanced through directed practise.

Attention was restricted to formal problems in mathematics and logic. Such prob-

lems have well-defined given elements, co in recent years. There is increasing evidence ditions, and solutions. Some attention w also given to problem finding as a method. exploring uncharted intellectual territory

The study was conducted in an ach teaching situation. The author employed by the University of Saskatel ment of Mathematics during Summer § sion 1980. The course taught was Math 7 An Introduction to Modern Mathematic The course was attended by teachers an students in the College of Education.

Rationale

There can be no question that everyor on teachers to produce learning outcomes has need for the capability of flexible. dependent thinking. If problem solving ski are highly developed in an individual hew be more competent to deal with new a First. You have to understand the problem. challenging situations and will have stronger will to see himself through (What is the unknown? What are the data? What is the condition? motivated.

"A key hypothesis in this study that conceptual tools, applical to a wide range of problems, c be developed through instru tion."

The joy of discovery and the opportu solving model is at the root of this stu (Polya, 1957).

A great discovery solves a great prob. but there is a grain of discovery in the so tion of any problem. Your problem may modest: but if it challenges your curio

and if you solve it by your own means, y may experience the tension and enjoy triumph of discovery. Such experiences a susceptible age may create a taste for men work and leave their imprint on mind a character for a lifetime.

drilling his students in routine operations essential notions involved in the problem? kills their interest, hampers their intellect development, and misuses his opportuni But if he challenges the curiosity of students by setting them problems prop Third. Carry out your plan. tionate to their knowledge, and helps the some means of, independent thinking.

It is assumed in this study that prob solving skills in mathematics can be Fourth. Examine the solution obtained. quired, can be taught, and are better learner the solution obtained. if explicit instruction is designed. The auth Can you check the result? Can you check the argument? studied the process and attempted to teac

that a scientific approach to the teaching of problem solving can lead to significant improvements (Reif, 1981).

"It is assumed in this study that wan as a Sessional Lecturer for the Depart problem solving skills in mathematics can be acquired, can be taught, and are better learned if explicit instruction is designed."

> Problem solving skills are of double significance to teachers. Increasing demands

Understanding the Problem

ficulties. Such a person will be intrinsical Is it possible to satisfy the condition? Is the condition sufficient to determine the unknown? Or is it insufficient? Or redundant? Or contradictory?

Draw a figure. Introduce suitable notation.

Separate the various parts of the condition. Can you write them down?

Devising a Plan

Second. Find the connection between the data and the unknown. You may be obliged to consider auxiliary problems if an immediate connection cannot be found. You should obtain eventually a plan of the solution.

for the teacher to foster it are stated by the Have you seen it before? Or have you seen the same problem in a slightly different form?

mathematician and teacher whose proble Do you know a related problem? Do you know a theorem that could be useful?

Look at the unknown! And try to think of a familiar problem having the same or a similar unknown.

Here is a problem related to yours and solved before. Could you use it? Could you use its result? Could you use its method? Should you introduce some auxiliary element in order to make its use possible?

and brings into play your inventive facultic Could you restate the problem? Could you restate it still differently? Go back to definitions,

If you cannot solve the proposed problem try to solve first some related problem. Could you magine a more accessible related problem? A more general problem? A more special problem? An analogous problem? Could you solve a part of the problem? Keep only a part of the condition, drop the other part; how far is the unknown then determined, how can it vary? Could you derive something useful from the data? Could you think of other data appropriate o determine the unknown? Could you change the unknown or the data, or both if necessary, Thus a teacher of mathematics has a get so that the new unknown and the new data are nearer to each other?

opportunity. If he fills his allotted time will Did you use all the data? Did you use the whole condition? Have you taken into account all

Carrying out the Plan

to solve their problems with stimulat Carrying out your plan of the solution, check each step. Can you see clearly that the step is questions, he may give them a taste for, ^c correct? Can you prove that it is correct?

Looking Back

has noticed a definite improvement in Can you derive the result differently? Can you see it at a glance? Can you use the result, or own ability to solve problems as he the method, for some other problem? (pp. 16-17)

teach problem solving.

Problem Solving

The basis for the approach to problem solving adopted in this study is the following list of questions elaborated by Polya in this dictionary of heuristic (Polya, 1957).

related to properly constructed objectives necessitate a systematic problem-solving approach. A coherent program must be built within the framework of a society of rapidly increasingly complexity and change. The teacher must also prepare his students for this world and hence must in some way

The work of all other authors consulted can be related to some aspect of Polya's model. Adams is concerned primarily with conceptualization. Conceptual blocks are "mental walls which block the problemsolver from correctly perceiving a problem or conceiving its solution" (Adams, 1974, p. 11). He analyses several common types of blocks - perceptual, cultural and environmental, emotional, and intellectual and expressive. These blocks may be overcome through analysis and solution of selected problems. He emphasizes "understanding the problem" and "devising a plan".

According to Reif, the teacher can improve his teaching of problem solving if he studies the nature of the cognitive skills of individual students. Effective problem solving requires three prerequisites (Reif, 1981):

1. an effective strategy for breaking a problem into simpler, readily solvable problems:

2. a suitably selected repertoire of readily solvable problems to serve as building blocks;

3. a carefully organized knowledge base.

To attain the first of these, one should describe the problem in familiar terms. The breakdown of the problem is done most effectively by successive refinement, just as an artist would begin with an outline, add structural details, and end with those refinements which complete and perfect the work. The knowledge base and repertoire of simpler problems should be organized hierarchically for better recall and adaptation. Logical components such as definitions, principles, symbols, and equations must be acquired through wide experience to give them functional value. (This was of great importance in this study). Finally, Reif emphasizes the importance of revising and evaluating any solution.

Often, in spite of systematic effort, the solution falls into place suddenly and unexpectedly. It is as if the subconscious were working on the problem all along and suddenly presented its results. Such reactions are referred to by psychologists as "aha! reactions". Martin Gardner has written a delightful book in the belief that one can develop unconventional nonlinear thinking through practice. He is convinced of the significance of such thought (Gardner, 1978):

There certainly is a close connection between aha! insights and creativity in science. in the arts, business, politics, or any other human endeavor. The great revolutions in science are almost always the result of unexpected intuitive leaps... In many cases the solution is not found by exhaustive trial and error. ... In many cases the solution is a Eureka insight. (p. 7)

Throughout the writing of the authors discussed one can find implications of Gestalt psychology (Wertheimer, 1945), Or-

VOLUME 11, NUMBER 2

ganizing knowledge hierarchically, avoiding a blind trial-and-error approach, separating periphera from essential details, seeking relations between the parts, considering the function of each step, and thinking in steps which lead to structural improvement are all keys to productive thinking. All authors agree that these elements can be developed through practise and good teaching.

Instructional Design

In order to improve his teaching of problem solving, the author elected to use current ideas on instructional design, integrated with his own model for producing a teaching/ learning system. A systematic approach was needed to identify, solve, and evaluate instructional problems.

A recently developed model, see Figure 1, offers great flexibility while keeping the whole system in focus (Kemp, 1977).

As each component is developed it may require revision of other components. For this reason, the diagram shows the elements connected in a circle and interconnected

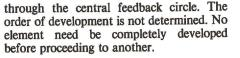
Evaluation

Teaching/Learning

tivities, Resource

Support

Services



The influence of systems engineering has begun to find its way into public educational circles but its full application is impractical. For the classroom teacher to specify all the components of the teaching/learning situation and to chart the interconnections would be an unwieldy task. It is more practical to extract key elements from systems analysis to produce a simple model (Gerlach, Ely, and Melnick, 1980). Such a model delineates major activities and their interconnections. It should allow for flexibility in sequencing and should provide for revision of components as the system is developed. The model of Gerlach, Ely, and Melnick is similar to that of Kemp. It is more sequential (a drawback), but gives separate attention to allocation of time and space, and to the organization of student groups (of proven value for teachers).

It often happens that a teacher has the opportunity to teach a course to several groups

Learner


Characteristics

Subject

Content

Learning

Objectives



"Often, in spite of systematic e fort, the solution falls into plat suddenly and unexpectedly.

Using Kemp's approach, one designs system which will provide an adequate lev of instruction with a modest effor Although there will be room for improv ment in such a system, at least the teach A. Operating the course Math 205 will be ready to conduct a satisfactory cour without undue wear and tear on teacher students. The first offering of the course, the first class receiving the course in sim taneous presentation) can serve as prototy for debugging the minimal system. system can be maintained as is until t teacher is prepared to introduce change These can be developed as time permits. cording to the model of Figure 3. They m then be introduced into the system as show in Figure 2. Final debugging takes place the contest of the whole system. In this w the whole system can eventually redefi itself completely.

"The influence of systems engl eering has begun to find its w into public educational circles h its full application is impractical

It should be noted that each new compo ent is designed in relation to the exist system and that at each phase of the devel ment one keeps checking that too much is not being taken from the mainstream teaching and that the component under velopment is still of sufficiently high prior It should be kept in mind that the motion presented here are merely formal descri tions of what many experienced teach already do as a matter of course.

Course Design

A minimal system was designed to open the course and to teach formal problem si ing skills. Additional components were designed and integrated into the system time permitted. Initially a much more elan ate system was envisaged. The mini system approach served to keep wish thinking under control. The minimal syst was implemented as planned. The extent which each additional component was plemented is indicated in the following

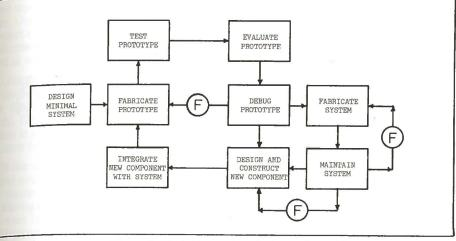


Figure 2. Model for system design and operation.

- Minimal system 1. Prepare topical outline and timetable, including test dates.
- 2. Plan lectures and assignments one or two days in advance. (Pacing of the lectures and assignments was adjusted daily according to difficulties encountered.)
- 3. Construct tests several days in advance.

Additional components

- 1. Obtain personal information, relevant to instruction, from each student. (This was done on the first day in written form, and verbally as needed afterwards.)
- 2. Set up regular optional tutorial periods. (This was done from the beginning, twice a week, in one-and-ahalf hour sessions. In response to student requests, additional periods were set up in the morning for those who could not come in the afternoon.)
- 3. Provide for individual conferences. (The instructor agreed to be available after class and in the afternoon by appointment. A few students took advantage of this and one or two more made use of the telephone. Often brief conferences were held just before or after class, or during break.)
- 4. Specify instructional objectives and design formative evaluation of learning and teaching accordingly. (This was done informally, but not in written form.)
- 5. Teach problem solving. (See part B for details.)
- 6. Provide for individual contracted study projects during the second half of the course. (No student opted for breaking away from the class entirely; however, all students conducted a minor project of their own choice, worth 15 percent of the total mark.)
- 7. Conduct a written evaluation of the

- Minimal system

Additional Components

- feedback.

4

Figure 1. Kemp's model for instructional design. The diagram shows the mode in which goals, topics, and general purposes are being determined. They may need to be changed as a result of learner characteristics, see arrow outward, or may cause changes in subject content, see inward arrow.

Goals, Topics,

and

General Purposes

REVISE

Pre-assessment

course. (This was done after the midterm exam and resulted in modifications of lectures and assignments.)

8. For each test, construct a sample test and a retest. (The sample tests were given the day before the test and the retest, one or two days afterwards. This was done for the midterm test and the third quiz. All tests were scored by the students immediately after writing them. Sample tests were not always close enough in form and content to the text to provide good guidance. Retests gave students extra opportunity to master content.)

B. Teaching formal problem solving skills

1. Employ Polya's list of questions in lectures, tutorials, and individual conferences.

2. Design a pretest/posttest pair (independent of course content) to measure the learning of problem solving skills. (The pretest was administered on the first day and the posttest one week from the end. There were two comparable sets, A and B, of three problems each. Half of the class used set A as the pretest and set B as the posttest. The sets were switched for the other half of the class. Any significant improvements would thus have to show in both halves of the class.)

1. Keep a journal on lectures and tutorial sessions, including informal

2. Modify regular (content-oriented) tests to measure the attainment of problem solving objectives. (This was done to a limited extent but the evaluation was obscurred by difficulties in understanding the questions.)

3. Set up individual sessions at the beginning and end of the course with a random sample of five or six students, to observe them in the process of problem solving. Make observations based on self-reporting with some prompting from the experimenter. (This type of clinical observation was begun but abandoned. It could have been a rich source of information.)

- 4. Simulate each lecture with two or three students, one day in advance. For the actual lecture, these students would serve as catalysts and supervisors. They could also assist with individual instruction. (This was done several times, and served to uncover difficulties which were subsequently avoided in the actual lecture. The classroom dynamics in the lecture were very different from those in the simulation. The simulation thus served primarily to provide extra help for the individuals who participated.)
- 5. Promote self-knowledge of problem solving skills by:
- i) having students write down everything they know about problem solving and expand on this as the course progresses. (This was done early in the course. Each student handed in a summary on a 5 inch by 8 inch file card. The cards were analyzed vis-a-vis Polya's model.)
- ii) commenting on the significance of student responses and questions in class. (This became an integral part of the instructor's interaction with the students.)
- 6. Study the literature on problem solving and related topics, and incorporate appropriate ideas into the system. (Books and articles added to the author's library over the past decade were supplemented with recommended articles and references. This search method avoided the distractions of a comprehensive search using reference journals and automated data bases.)

"The pace was adjusted carefully at the beginning so that the students were not swamped with new and abstract ideas.'

Course Descriptions

The goals of the course, as specified in the course outline given to the students were:

- 1. To explore algebraic structures:
- 2. To use the language of mathematics;

3. To distinguish between proof and conjecture;

4. To develop problem solving skills, The first goal specifies the subject area. The other three all have to do with solving formal problems. The "language" of mathematics

VOLUME 11, NUMBER 2

provides powerful tools for solving problems which would otherwise be intractable. The third concerns a very important logical distinction essential for evaluating the validity of a solution.

The course spanned a six-week period. It met for 29, two-hour sessions consisting of lectures, discussions, and group and individual work on problems. Tests were also held during these sessions. Optional tutorial sessions were held twice weekly for one and a half hours in the afternoon. Extra sessions were set up on the morning to meet the needs of students who couldn't come in the afternoon. The instructor was generally available for consultation throughout the day. There was no lack of opportunity for the students to get help if they so wished.

"Ouestions were constructed to require thinking at various cognitive levels."

A set of problems was constructed to accompany each lecture. Some of the problems were worked together or individually in the class session. By student request, the instructor gave an introduction to each problem to increase the students' understanding. It often happened that the sessions deviated from the plan. Assignments were adjusted accordingly. The pace was adjusted carefully at the beginning so that the students were not swamped with new and abstract ideas. The prescribed textbook was abandoned early in the course because of the difficulties students had in reading it. Often, a large portion of the class session was spent dealing with the assignment from the previous day. In this way students were provided with a model of what should go into their solutions. Occasionally problems which proved too difficult were simply dropped. Problems were of three types, those asking to find a result not given, those asking to prove a given result, and those asking to explore (i.e. to create and solve problems on a given topic). Students found the latter two types the most difficult.

At the end of major sections a sheet of problems was given out. The first of these was handled quite well. The second and third sheets were largely exploratory in nature. The students were simply not ready for this type of problem after such a short time span. At the request of the students, solutions were placed in the library, but some students had difficulty even following them. The instructor then selected those problems which he felt were most useful to discuss in detail in class. In some cases, the problems were broken down into simpler problems which the students were able to solve as the discussion proceeded.

Formal testing was done weekly. Each test had a strict time limit. Immediate feedback

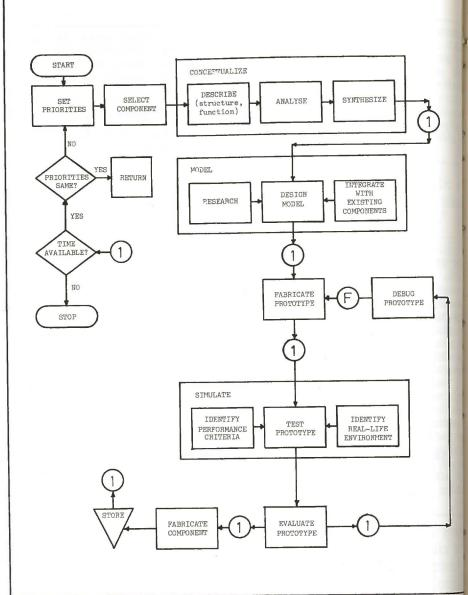


Figure 3. Model for component design and fabrication. The circle containing a 1 indicate branching to check the clock and then appropriate action.

was provided by discussing the solutions after the test was written. Each student scored his own paper. The instructor then conducted his own evaluation and placed the papers in files which were brought to class each day. The files were used in this study to evaluate improvements in problem solving skills. Questions on the tests were similar to

"The greatest work needs to be done in the design of problems."

those of the daily problem assignments. For the midterm test and third quiz, a sample test was given to students one day in advance. Solutions were also provided. The students were advised to use the sample test as a simulation, and to analyse their answers by comparison with those provided. Following the tests, a retest was given for students w did not do well at first.

tests. The difficulties students had were n tutorials were helpful. analyzed taxonomically in great depth.

study was made of modular arithmetic at evaluating. of symmetry.

ences and in structuring the study. So proved. students consulted the instructor frequen and others worked quite independent

Most topics were extensions of work done in class. One student studied the arithmetic of boolean algebra and another did an essay on mathematical literacy appropriate for the level at which she would be teaching.

Assigned readings were intended to broaden the perspective of the students, but were not tightly integrated with topics under study. There was insufficient extrinsic motivation to get students started on them. Some students found them interesting and helpful.

Of the sixteen students, all completed the course satisfactorily except one who dropped the course in the first few days because of conflicting commitments. The marks submitted were high (seven A's, six B's, and two Cs) because of the mastery approach to evaluation and the keen interest of the students.

Two students were majoring in statistics. and one in pharmacy. The rest were teachers or were working towards certification. All had positive attitudes towards the course. They were appreciative of the adjustments that were made as the course progressed and were frank and open in providing feedback.

Analysis

The instructional design model of Kemp freed the author from working in a single sequence. The author's model for designing and operating the course also proved effective. The model for component design was too detailed to be applied in depth in such a short period. In order to use it effectively one might first determine to what extent existing components could be understood and improved using the model.

The greatest work needs to be done in the design of problems. Students experienced great difficulties understanding definitions and using symbols. They also lacked experience in exploratory work. This made it difficult to start on many of the problems.

The written feedback obtained at midterm was particularly useful. It provided support The first test was designed by setting ⁶ for the method of instruction and direct the objectives and criteria for evaluativ information on required changes. Students Ouestions were constructed to require this felt they were mathematically more literate ing at various cognitive levels. The same a than at the beginning of the course. The proach was taken informally for subseque assignments were frustrating but the

The schema for problem solving which the Course topics were chosen from abstra students handed in were analyzed in terms of Course topics were chosen from about shallded in were analyzed in terms of algebra. Basic notions of sets, relations, fun tions, binary operations, groups, rings, ab polynomials were studied. Examples we showed concern with understanding the chosen based on familiar concepts. Extension problem but few gave details on planning or evaluation

There was noticeable improvement in the At the end of the course students we way some students organized their written given free choice of topic for individe work, but it was more difficult to determine study. Assistance was given in finding ref. to what extent problem-solving ability im-

> In order to test for improvement in ability to solve formal problems, two sets of three

posttest.

The problems were matched in type on the two tests. Very few students correctly solved the first problem. Those who got it on one set, failed on the other. Four students added to the given on both sets, in order to obtain a problem which they felt was solvable. Several students thought they had complete, correct solutions; however, they had either erred or had left large gaps in reasoning. (These may have been gaps in reporting but not in thinking.) Most students obtained an answer for the second problem on set A, but none gave an argument proving correctness. In the corresponding problem on set B, those who solved the problem correctly (six students) saw the answer, and saw that it was correct, at a glance. (No other possibilities were written down.) Other students failed to understand one of the conditions. A conceptual block arose from applying the condition to individual parts of the problem separately rather than applying it to the whole. About half the students solved the third problem. One student could not get started on this problem in either set. Apparently he was unable to construct a schema for applying the conditions one at a time to eliminate possibilities. Other students had difficulty in interpreting the conditions even though they made a start in the right direction. Of those students who solved the problem completely some kept a record of eliminated possibilities on a three by three matrix. Others appeared to have no need for such an aid. There was a strong correlation between those who solved the third problem in set A and those who solved it in set B.

The pretest/posttest instrument did not prove useful for the intended purpose of determining whether changes had taken place in ability to solve formal problems. Certainly there was no dramatic change. On the other hand it proved useful in testing the problem-solving models used in this study. The author found little difficulty in analyzing the solutions using Polya's questions and Adam's list of conceptual blocks. An excellent framework for diagnosis of the difficulties has thus been acquired. Much work remains to be done on prognosis.

The author would like to incorporate the following elements into the design for teaching problem solving as part of his Grade 10 science course;

problems each were given at the beginning and near the end of the course. Half of the class was given set A as pretest and set B as posttest. The opposite was done for the other half. There were seven students in each group. According to a cursory evaluation of their written answers, nine students did slightly better the first time, one did about as well, and four did better the second time. Of these four, the improvement was very slight for three. The fourth student made little progress on any of the first three problems, but almost completed all three problems on the

1. Having students complete gaps in given solutions (practice in looking for sensible relationships, similar to Cloze procedures in reading);

2. Having students look for errors in given solutions (practice in looking back);

3. Having students analyze and diagnose their own solutions (development of conceptual schemata for problem solving);

4. Presenting students with pairs of similar problems, some related structurally and others only superficially (used for diagnosis of structural thinking);

5. Having students construct their own problems based on given data, conclusion, or other problems (development of exploratory skills through problem finding).

Conclusion

Through this study the author has developed a manageable approach to instructional design. It was particularly satisfying to be able to conduct practical research and to teach simultaneously. Progress was made on a topic of long standing interest. The author is in a much stronger position to teach problem solving. A realistic idea was gained of what can be accomplished in a short time span.

The course was enjoyable and challenging to teach. The students gained exposure to abstract mathematics and an increased awareness of problem solving strategies. There was good rapport amongst the students and between students and instructor. This made it easy to adjust plans as the course evolved.

The major problem which came into focus was the need to move away from a blind trial-and-error approach to problem solving and towards an approach based on sensible, productive processes.

References

- Adams, J.L., Conceptual blockbusting. A guide to better ideas. San Francisco: W.H. Freeman and Company. 1974.
- Egnatoff, W.J., "Is Our Class Humming?". Unpublished essay, 1980.
- Gardner, M., aha! insight. New York: Scientific American, Inc., 1978.
- Gerlach, V.S., D.P. Ely, and R. Melnick, Teaching and media: A systematic approach, 2nd ed. Englewood Cliffs, N.J.: Prentice-Hall, Inc., 1é80.
- Kemp, J.E., Instructional design. A plan for unit and course development, Second Edition. Belmont, Calif .: Fearon-Pitman Publishers, Inc., 1977.
- Polya, G., How to solve it. A new aspect of mathematical method, Second Edition. Princeton: Princeton University Press. 1973.
- Wertheimer, M., Productive thinking, Enlarged Edition. New York: Harper & Row, Publishers, 1959.

7